François Pachet

Sony CSL Paris 6 Rue Amyot 75005 Paris, France pachet@csl.sony.fr

Description-Based Design of Melodies

Most current approaches in computer-aided composition (CAC) are based on an explicit construction paradigm: users build musical objects by assembling components using various construction tools. Virtually all technologies developed by computer science and artificial intelligence have been applied to CAC, thereby progressively increasing the sophistication of music-composition tools. Composers can choose between many programming paradigms to express the compositions they "have in mind," from the now-standard time-lined sequencers (e.g., Steinberg's Cubase) to advanced programming languages or libraries (e.g., OpenMusic; Assayag et al. 1999).

Although these explicit constructions do benefit from abstractions of increasing sophistication (objects, constraints, rules, flow diagrams, etc.), CAC always remains based on an explicit construction paradigm: Users must give the computer a clear and complete definition of their material. This approach has the enormous advantage of letting users control all dimensions of their work. However, it also requires from users a fine understanding of the technicalities at work. For instance, composing music with object-orientation requires the understanding of objects, classes, and message passing. Using constraints requires the understanding of constraint satisfaction, filtering, and of the basic constraint libraries, etc.

An interesting attempt to escape these technical requirements is the Elody system (Letz, Orlarey, and Fober 1998) in which the user can create arbitrary abstractions by selecting musical material together with a specific dimension of music (e.g., pitch or rhythm). These abstractions can then be applied to other musical material to create yet more complex objects. But here again, the user must mentally maintain a model of the abstraction algorithm at work, a task that can be particularly difficult as the complexity of the composition grows. Other approaches propose construction tools that do not require explicit programming skills.

Computer Music Journal, 33:4, pp. 56–68, Winter 2009 © 2009 Massachusetts Institute of Technology.

For instance, Hamanaka, Hirata, and Tojo (2008) propose a morphing metaphor in which melodies can be created as interpolations between two given melodies. But this approach is limited to the context of the generative theory of tonal music (Lerdahl and Jackendoff 1983), and is not extensible to arbitrary categories, as we will show later.

We propose here a novel approach to music composition called *description-based design* that attempts to remove the need for the user to understand anything technical related to the target objects. In this article, we focus on the creation of simple musical objects—unaccompanied melodies—as a working example, but our paradigm is general and can be applied to many other fields of design.

First, we introduce the general description-based design mechanism, and then we describe the type of melodies we target. Finally, we describe experiments demonstrating the functionality of the algorithm and its potential.

Description-Based Design

Description-based design stems from the paradigm of Reflexive Interaction (Pachet 2008). The idea is to let users manipulate images of themselves, produced by an interactive machine-learning component. The creation of objects (musical objects in our case) is performed as a side-effect of the interaction, as opposed to traditional interactive systems in which target objects are produced up-front as the result of a controlled process. A typical example of reflexive interactive system is the Continuator (Pachet 2004), a system that continuously learns stylistic information coming from the user's performance and generates music "in the same style" in the form of real-time answers to, or continuations of, the music performed by the user. The Continuator was shown to trigger spectacular interactions with professional jazz musicians (Pachet 2004) as well as with children (Addessi and Pachet 2005) involved in free, unstructured improvisation. However, this type of interaction shows limitations when users want to structure their production—in other words,

when they want to shift from improvisation to composition.

Description-based design adds a further component to the Continuator-like interaction by introducing an explicit linguistic construct, precisely aimed at addressing this "structure" problem inherent in free-form improvisation systems. The idea is as follows. In the first phase, the system generates objects—melodies, in our case—randomly or according to specific generators. The user can then freely tag these objects with words, "jumpy," "flat," "tonal," "dissonant," etc. Each object can be tagged by several words, or by none. In the second phase, the user selects a starting object (say, a flat melody), and one of the previously assigned tags (say "jumpy"). The user can then ask the system to produce a new object that will be "close" to the selected one, but "more jumpy" or "less jumpy." More generally, the user can reuse any of the tags to modify a given object in the semantic direction of the tag. The system will then attempt to generate a new object that optimally satisfies two conditions: being "close" to the starting object, and increasing (or decreasing) the probability of being of a certain tag. The new object (in our case, a progressively "jumpier" melody) is then added to the palette of objects created by the system. It can, in turn, be tagged or refined at will. The design activity is therefore strictly restricted to tagging objects and creating variations using these tags. The implementation of this scheme requires a combination of components that we briefly describe here.

Object Generator

We call the objects that the user wants to produce *target objects*. In our context, these objects are defined by a set of technical features that describe these objects and a generator that produces sets of objects. The generator is a program that should be able to randomly generate every possible object of interest. The choice of the feature set will influence the capacity of the system to faithfully learn user tags, but identifying a reasonable feature set is usually straightforward. These two ingredients are therefore easy to design. We give the details for the particular case of unaccompanied melodies subsequently.

A Machine-Learning Tagging System

The second component is a tagging system, associated with a machine-learning algorithm that learns a mapping between user tags and the feature set. In our case, this machine-learning component is a support vector machine (SVM). SVMs are automatic classifiers routinely used in many data-mining applications (Burges 1998). In the training phase, the SVM builds an optimal hyper-plane that separates two classes, so as to maximize the so-called "margin" between the classes. This margin can then be used to classify new points automatically using a geometrical distance as illustrated subsequently. SVMs have been used extensively to learn music information, in particular in the audio domain, typically using spectral features (Mandel, Poliner, and Ellis 2006). In our case, we use them to learn classes from symbolic features, as described herein.

The tags are entered by the users as free text. To each tag is associated an SVM classifier that is retrained each time a user adds or removes a tag for an object. To avoid undesirable effects such as overfitting, a feature-selection algorithm is applied prior to the training phase. We use the IGR (information gain ratio) algorithm (Quinlan 1993) by which only a limited number of features are kept, maximizing the "information gain" of each retained feature. Once trained, this classifier can compute a probability for that tag to be true for any object. Similarly, the classifier computes the probabilities, for a selected melody, of all learned tags, according to the current state of the system in the session. More precisely, for a given tag, we use Boolean classifiers trained on positive and negative examples. Positive examples are all the objects having been tagged by the user with this tag. Negative examples are chosen automatically by the system, according to various heuristics. (Notably, it chooses approximately the same number of negative examples as positive ones, and it chooses only objects that have been tagged, obviously with tags other than the one under consideration.)

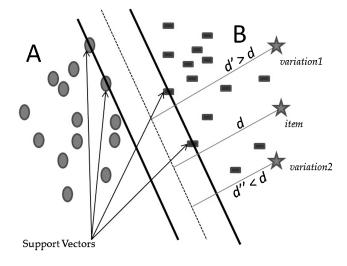
Of course, the accuracy of this prediction depends on many factors, including the feature set, but also the number of examples (i.e., objects having been tagged by the user). In the experiment described in this article, we show empirically that the predictions

Figure 1. A support vector machine defines a class separation in a n-dimensional space as an hyperplane of dimension n-1, dividing the space into two regions. In this figure, the heavy lines are

defined by particular "margin" points called support vectors and define the margin. The lighter line, in the middle of the margin, represents the class separation itself. The distance between a point

and the hyperplane is traditionally interpreted as the inverse of the probability for the item to belong to the class outside the boundary. In this case, variation2 is closer to A than variation1, so its

probability to belong to A is greater. Note that the distance between an item and its variations (variation1 and variation2) is not necessarily meaningful.



are satisfactory after about 70 examples for each category, but this result is not general.

A crucial aspect of the classifier to work in our context it that it should yield, for a given item, not only a class membership, but a probability of membership. SVM are an appropriate framework in this case, as they precisely transform a classification problem into a geometrical distance problem. Once trained to classify between two classes, say A and B, the SVM identifies a set of support vectors that define an optimal margin between A and B, as illustrated in Figure 1. The classification decision for an item *I* is then made on the basis of the distance of *I* to the hyperplane defined by the support vectors. As a consequence, one can interpret this distance as the inverse of the probability for I to belong to A (or B). This is particularly true for items that are "outside" the hyperplane, namely, that are not classified as belonging to the class under consideration.

A Combinatorial Generator

The task of the combinatorial generator is to generate variations of an object that maximize two properties: being as close as possible to the initial object, and increasing (or decreasing) the probability of a given tag/classifier by a given ratio. A naïve, combinatorial version of this algorithm is given in Figure 2.

The generation of variations is domain-specific. We describe a simple variation generator for

melodies herein. Increasing the probability of the variation to belong to the class represented by the tag is done in our case by exploiting the probability given by the SVM, as described in the previous section. Sorting generated variations according to the distance to the initial object is a crucial step, as it ensures that the resulting variation will be as close as possible to the starting object.

There are several ways to implement such a distance. One is to use the feature set described in the previous section, which defines a natural distance between two objects (e.g., a Euclidean distance). The feature space can also be transformed, e.g., by the kernel used for classification. In our example, a standard radial basis function kernel was used. However, the distance between two items given by the SVM is not necessarily appropriate, as kernel transforms aim primarily at optimizing class separation and not at defining a meaningful distance between items of the training set.

A better option is to introduce a domain-dependent distance. In the case of melodies, we use a Levenshtein (1965) distance on the pitch sequence, as described subsequently. A simple extension of this algorithm is the use of "compound commands." Arbitrary Boolean expressions can be formed from basic "more" or "less" commands, such as "more T_1 AND less T_2 AND as T_3 ." (The tags T_n are typically adjectives.) Such an extended Boolean expression can be easily substituted to the test of line 6 in the pseudo code of Figure 2. An example is given in the section entitled "Stretching a Tonal Melody," where we generate a "more long AND as tonal" melody.

We will now describe an application of our scheme to the construction of melodies.

The Case of Unaccompanied Melodies

Melodies are a good example to illustrate our approach because they are both technical objects and subjective ones.

Five Types of Melodies

There are many known technical features to describe melodies, notably related to pitch

Figure 2. The combinatorial search algorithm. The "FindLess" algorithm is similar, and extension to compound

commands is straightforward. Here, N is a predetermined number of variations to be generated. Figure 3. A typical tonal melody (My Rifle, My Pony and Me, originally sung by Dean Martin and Ricky Nelson), here, stylized.

FindMoreOfTag (Source, Tag, ratio)

- 1. initial_Tag_Prob := probability that Source is classified as Tag
- 2. Variations := N randomly generated variations of Source
- 3. Sorted_Variations := Variations sorted according to distance to Source
- 4. For all V in Sorted_Variations do
- 5. Prob V := classify V according to Tag
- 6. If (prob_V > (initial_Tag_Prob * (1 + ratio)) return V
- 7. If no object was found with a probability of Tag being greater than initial_Tag_Prob then report failure, or restart with greater value of N $\,$

Figure 2

distribution, repetition, or tonality. There are also many subjective appreciations one can think about to talk about melodies (simple, jumpy, linear, annoying, dissonant, etc.). There is, furthermore, no simple way to associate these subjective expressions to the technical features, especially for non-musicians. Even for trained musicians, finding the "right melody" can sometimes be an extremely difficult task. So melodies are an ideal playground for description-based design.

In this experiment, we restrict ourselves to the composition of four-bar unaccompanied melodies, with a maximum of four possible note durations (quarter, half, dotted half, and whole notes) and a pitch range of [60, 80] (in MIDI pitch). Figure 3 gives an example of such a melody. Although these restrictions may appear drastic compared to real melodies, these constraints still define a search space of more than 20¹⁶ possible items, large enough to justify the use of our framework.

The aim of the experiment described here is to demonstrate that the algorithm proposed and described previously essentially works, i.e., does produce "close variations" that increase the probabilities of melodies to be of an arbitrary subjective



Figure 3

category. To this end, we chose not to consider arbitrary subjective categories, but limit the experiment to five "controlled" categories: *tonal*, *brown*, and *serial*, as well as *long* and *short*. The justification for this choice comes from the clarity of the definition of each of them, which allows us to test the results non-ambiguously. More precisely, we introduce the following (possibly overlapping) categories.

Tonal Melodies

Tonal melodies are melodies having a clear tonal center. Although the notion of tonality has long been an object of debate in musicology as well as in cognitive science (Temperley 2007), it is quite easy to produce melodies with a clear tonal center, and we give a simple algorithm to do so herein. An example of a tonal melody is given in Figure 3.

Figure 4. The melody of With a Little Help from My Friends (here, stylized) is a typical brown melody. Figure 5. Examples of (a) tonal, (b) serial, and (c) brown melodies generated by our three generators.




Figure 5

Brown Melodies

Brown melodies are melodies with only small intervals. The "brown" term is borrowed from the famous experiment of Voss and Clarke (1978), who compared random, Brownian, and 1/f melodies. We give later the description of a simple algorithm that generates brown melodies. A typical example of a brown melody is the song With a Little Help from My Friends by John Lennon and Paul McCartney (see Figure 4).

Serial Melodies

Serial melodies are defined here to be melodies in which all pitches occur with equal frequency. Serial melodies are rarely used in popular music, but this category is useful for our demonstration, as it bears an unambiguous definition. Typical serial melodies are dodecaphonic melodies in which all twelve pitch classes are used.

Additionally, we introduce two categories: *long* and *short*. These categories are simply related to the number of notes. Like the preceding ones, they will be defined only by a set of examples.

Simple Experiment

We generated 72 examples of each of the three primary categories (tonal, serial, and brown)

and provided them to the system with their corresponding tags. Examples of these generated melodies are given in Figure 5. The generators are defined as follows. For each generator, the basic operation described is repeated *nb* times, where *nb* is a random number between 0 and 16.

The tonal generator randomly draws notes from a random scale (e.g., C major). Each note falling on a beat is chosen from the triad of the scale. The other notes are chosen randomly from the scale. The duration of each note is randomly selected among quarter and half notes. The serial generator randomly draws a pitch from an initial list of all possible pitches. It then removes it from the list and repeats the operation. When the list is empty, the list is filled again. This ensures a "maximally" serial melody given the pitch range. The brown generator starts from a random pitch. It then randomly draws an interval in [-1, +1] and adds it to the preceding pitch. In all three cases, the notes' MIDI velocities values (corresponding roughly to loudness) are random integers taken in the range [70, 100].

The variation generator we use is a deliberately simple algorithm. Starting from a set containing only the initial melody, it generates a variation by randomly applying one of the following three modifications: (1) modify the pitch of a randomly selected note; (2) insert a random note with a random pitch and velocity; or (3) remove a randomly selected note.

The resulting variation is then added to the set, and the process is repeated by randomly applying a new "seed" melody from the updated set. This procedure creates, by definition, variations of various "depths," i.e., similar as well as different melodies. In the experiments described here, the number of variations produced and explored is set to 20,000. The set of features we use for describing melodies is shown in Table 1.

Many other melody features could be introduced, but we restrict ourselves to this list in the context of this experiment. As we will see subsequently, the velocity feature is not used in this particular experiment and is inserted here just to show the robustness of the algorithm. As mentioned

Figure 6. Initial melody created by the serial melody generator. The melody is perfectly serial according to our definition (all pitches are different,

though here not all pitch classes). The serial classifier yields a probability of 1.0. The tonal classifier yields a probability of 8×10^{-3} .

Table 1. The Set of Features Used to Represent and Learn Melodies

Feature	Notes
Number of notes Mean value of the pitch sequence Mean value of the "pitch interval" sequence Mean value of the velocity (MIDI information)	
Tonal weight	This feature gives an indication of how tonal a melody is. It is computed using a "pitch profile" algorithm (Krumhansl 1990): For each of the possible twelve major scales, it counts the number of notes of the melody that are in this scale. It returns the maximum value of this count.
Pitch compressibility ratio	This feature gives an indication of how repetitive a melody is. It uses a data-compression algorithm as used in the Continuator (Pachet 2004). Its value lies between 0 (no repetition at all) and 1 (a sequence with the same note repeated throughout).
Interval compressibility ratio	This feature is the same as the previous one, but applied to the sequence of intervals rather than pitches.

Table 2. The Feature-Selection Mechanism Applied to Our Five Categories

	Tonal	Brown	Serial	Long	Short
1	0.791	1	0.795	1	1
	meanPitch	meanPitchInterval	meanPitch	nbNotes	nbNotes
2	0.788	0.948	0.649	0.67	0.75
	tonalWeight	intervalCompRatio	pitchCompRatio	meanPitch	intervalCompRatio
3	0.546	0.437	0.489	0.586	0.723
	meanPitchInterval	meanPitch	meanPitchInterval	tonalWeight	meanPitchInterval
4	0.49	0.139	0.399	0.264	0.634
	pitchCompRatio	tonalWeight	tonalWeight	pitchCompRatio	meanPitch

previously, a feature-selection algorithm is applied on the feature set prior to learning to select the most meaningful features given the set of examples and counterexamples for a given tag. This feature selection has the extra advantage of giving an indication about how the classifier has generalized from the examples.

Experiments

We first generate a set of examples using our three primary melody generators: *tonal*, *serial*, and *brown*. We then train the corresponding classifiers on these examples. Then, we introduce the "long" and



Figure 6

"short" categories by tagging the generated melodies accordingly, and we also train the corresponding *long* and *short* classifiers. After this step, the system is able to predict each of these five categories for any (possibly untagged) melody. We then perform a series of experiments using these generated melodies as starting points and the classifiers as modifiers.

Figure 7. The same melody, a bit "more tonal." The differences are highlighted. The tonal classifier has increased its probability to 5.7×10^{-2} .

Figure 8. Still a bit "more tonal." Probability is now 1.4×10^{-1} .

Figure 9. Again, "more tonal." Probability is now 3.11×10^{-1} .

Figure 10. "More tonal," again. Probability is 5.3×10^{-1} .

Figure 11. Probability is now 7.7×10^{-1} .



Figure 7



Figure 8

Training Phase

After the training phase, each of the five categories has been trained on approximately 72 positive examples and 72 negative examples. The negative examples are chosen automatically for the system, for the *brown*, *tonal*, and *serial* categories, by picking up random melodies which are not tagged with the corresponding tag. In the case of the *long* and *short* categories, we help the system in telling it to use *long* examples as negative examples for *short*, and conversely. This trick is used to avoid having "bad" counterexamples, as some generated melodies could turn out to be long (or short) without being tagged as such.

As a result, we give here the result of the feature-selection process applied for each tag. (Only the first four most-significant features are kept.) This gives an indication of which features were selected by the classifier and with which weight. These numbers indicate how "well" the classifiers have understood the semantics of each generator. The most important features for *brown*, *long*, and *short* do fit with the corresponding semantics of the generator. It can be observed that the "tonal" classifier did use the feature "tonalWeight," but not in the first position. This slight discrepancy is owing to the limited number of examples given for training. It has a small incidence on the process, as shown in Table 2.

In a second step, we now consider a series of test cases, illustrating the use of classifiers as melody constructors using the description-based algorithm. In particular, we show that the algorithm is able to produce variations that would otherwise be found only by very specific programs.



Figure 9



Figure 10



Figure 11

"Tonalizing" a Serial Melody

The first example consists in starting from a serial melody (see Figure 6) and making it progressively more tonal. Figures 7–13 illustrate the process stepby-step. At each step, a new melody is generated that is both similar to the preceding one and slightly more tonal. The initial melody is generated with the serial generator. The last one is optimally tonal while being still "close" to the original. We indicate the probability of each classifier (tonal and serial) as well as the effective measure of "tonalness." Note that such a measure is usually impossible to get with arbitrary categories, hence the use of control categories for this experiment. These figures and the resulting melodies indicate clearly that the system has correctly learned the notion of tonal and serial, and, more importantly, that it is able to use these classifiers as melody generators controlled by the tags.

Table 3 indicates the progressive increase in "tonalness" at each step of the process. This increase is confirmed by the increase of real "tonalness" of the melody as computed by the *tonalWeight* feature (described in Table 1).

Stretching a Tonal Melody

The second experiment consists of using description-based design to stretch a melody, i.e., adding more notes. Of course, an easy solution to

Figure 12. Final step; the melody is now perfectly tonal (in B-flat major, when notes are spelled enharmonically, with a probability of the tonal classifier of 9.6×10^{-1}), yet

"similar" to the initial serial melody. The accidentals are displayed without correction and thus do not reflect the tonality, which contains flats rather than sharps.

Figure 13. A slightly more tonal version of the melody. The melody is, strictly speaking, not more tonal than the preceding one. However, because the notion of "tonalness" was

not learned perfectly by the classifier, the algorithm found an artificial way of improving its "understanding" of "tonalness" by reducing the number of notes.





this problem consists of explicitly programming a function to add notes to a given melody. But we can again avoid the use of such explicit programming. Instead, we can reuse the two tags *long* and *short*, trained with examples generated with the other three generators. By convention, we tag melodies with fewer than eight notes as *short*, and melodies with greater than twelve notes as *long*. As a consequence, the system automatically learns *long* and *short*, with examples coming from all three generators. We can check that the system has correctly learned the tags *long* and *short* by observing the selected features, as indicated in Table 2.

The feature "number of notes" was selected as a primary feature for *long* and *short*. This feature-selection process also shows incidentally that the system has however not simply associated *long* and *short* to the number of notes, but rather to a more complex configuration of features. For instance, it turns out that most of the *long* melodies also have more repetition in their interval sequence. The system has no way to generalize better in our context ("better" would be to consider only the feature *nbNotes*). But as we will see, this approximation does not prevent it from producing "meaningful" variations.

We now consider a melody that is tagged both as *tonal* and *short*, illustrated in Figure 14 (the first melody). In a first step we will make it longer as in the previous experiment, i.e., through the command *more long*. As we can observe, this command indeed results in a similar melody, with more notes. The sequence of "more long" commands is illustrated in Figure 14, and it can be noted that the melodies have all indeed progressively more notes (from seven initially up to ten).

However, it can also be noted that the notes that have been added to the melody by the combinatorial algorithm make it not tonal any longer: The initial melody is in C major, but added notes (D-sharp, C-sharp, and F-sharp) are not in the C-major scale. This

is highlighted by the fact that the corresponding probabilities of being *tonal* have shifted from 0.99 to 0.07 (see Table 4). This phenomenon is not unexpected, however, as the system has just been asked to make the melody "more long," but it was not given any constraint on tonality or any other property.

A natural way to address this problem consists in issuing a compound conjunctive command of the form "more long AND as tonal." Such a query is made by selecting the tags and the corresponding modifiers through a specific interface (see Figure 15). In this case, starting from the same melody, we obtain the melodies in Figure 16. We can observe that the algorithm has now progressively added only tonal notes (F and G). Most importantly, these added notes have been chosen as a "side effect" of the compound command, and not through the introduction of an explicit representation of tonality in the program.

Note that this compound query triggers a non trivial search. Figure 17 illustrates the search process corresponding to a "more long AND as tonal" query. At each iteration (x axis), the probabilities for tags long (dashed line) and tonal (plain line) are displayed. A solution is found when the tonal plain line is within the two horizontal dashed lines (which represent the bounds \pm 10 percent of the starting "tonalness") and simultaneously the long (dashed) line is above the horizontal large line (which represents "more long" by 15 percent). It can be seen that the system explores about 300 melodies before finding a solution.

Making a Tonal Melody More Brown


The last example starts from a tonal melody that is progressively made more *brown*. We illustrate again the process step-by-step in Figure 18; note also the increase in *brownness* in Table 5.

Figure 14. A short and tonal melody as a starting point for repeated "stretching" operations. The probability of being long is initially (a) 1.06×10^{-7} . Successive

probabilities of being long are (b) 1.25×10^{-3} , (c) 9.77×10^{-1} , and (d) 1.0. The latest melody cannot be stretched any further, as its probability of being long is 1.0.

Figure 15. An interface for specifying conjunctive compound queries holding on several tags simultaneously. For each tag the user can specify the type of action (as, more,

less, or ignore) and the corresponding ratios. Here, a query to produce an item that is "more long by 15 percent AND as tonal by 10 percent," while the other tags are ignored.



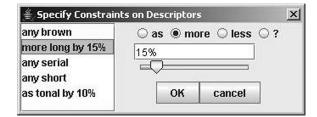


Figure 15

Figure 14

Table 3. The Progressive Increase in "Tonalness" at Each Step of the Process Leading to Sequences in Figures 7–14

Melody Versions	Serial Classifier	Tonal Classifier	"Tonalness"
1: Initial	1.0	8×10^{-3}	0.54
2: More tonal	1.0	5.7×10^{-2}	0.625
3: More tonal	1.0	1.4×10^{-1}	0.66
4: More tonal	9.95×10^{-1}	3.11×10^{-1}	0.70
5: More tonal	8.15×10^{-1}	8.15×10^{-1}	0.75
6: More tonal	1.82×10^{-2}	7.7×10^{-1}	0.79
7: More tonal	3.87×10^{-5}	9.63×10^{-1}	0.87
8: More tonal	1.72×10^{-7}	9.98×10^{-1}	1.0

This experiment again shows that the probability of a given tag (here, brown) does increase after each modification query. It can be observed that the resulting melody is indeed more Brownian in the sense that intervals are getting smaller on average. There is a limit obtained by the system that cannot increase brownness further after step 12, as the probability reaches 1.0, although one could imagine further small modifications of the melody to make it more Brownian (e.g., lowering the initial G-sharp). This can be explained by the fact that the brown classifier either has too few examples (and counter-examples), or that the features chosen

in this experiment are not able to fully grasp the notion of *brownness*. However, the classifier learns enough to produce meaningful "small variations." Furthermore, the user can tag at any step the resulting new melodies and retrain the classifiers to continuously fine-tune the system.

Discussion

We have introduced description-based design as a novel way of building musical objects that does not require any form of programming knowledge Figure 16. The (a) short and tonal melody now progressively made "more long and as tonal." Respective probabilities of being long and tonal are given in Table 4. The final melody is (b) close to the original, (c) longer, and (d) still as tonal as the starting one.




Figure 16

Table 4. Variations on the Starting "Short and Tonal" Melody

Melody Versions	long	tonal	Number of Notes
1: Short and tonal	1.0×10^{-7}	9.9×10^{-1}	7
2: 1 More long	$1.25 imes 10^{-3}$	9.2×10^{-1}	8
3: 2 More long	9.77×10^{-1}	6.13×10^{-1}	9
4: 3 More long	1.0	7.0×10^{-2}	10
5: 1 more long AND as tonal	3.8×10^{-5}	9.9	8
6: 5 more long AND as tonal	1.4×10^{-1}	9.96×10^{-1}	9
7: 6 more long AND as tonal	1.0	9.87×10^{-1}	10

Variations 2–4 are obtained by applying the "more long" command. Variations 5–7 are obtained by applying the "more long AND as tonal" command to the same initial melody.

from the user. The only programming constraint lies in the variation generators: They must be designed in such a way that they generate at least the target objects (together with possibly many unwanted objects). However, this is a relatively weak constraint, as these generators can be designed once for all, for a particular domain (here, melodies). Of course, more- or less-efficient generators could be considered, but default naïve generators are easy to design.

This article only aims at demonstrating the nature of the underlying algorithm using simple, well understood examples. The experiment presented here used controlled categories to illustrate the algorithm and to show its capacity to produce

musical objects without explicit programming or editing. The approach is, in essence, more suited to the use of subjective, non-controlled descriptions, and reaches its full potential when these descriptions are collected massively from social tagging systems. Such an experiment is currently under way, using tags collected from a melody competition Web site. In this context, users can produce melodies, tag the melodies of others, and reuse tags for modifying melodies. Another application of this paradigm is to use the system to control the generation of jazz improvisations as an extension of the Continuator system (Pachet 2004). In this latter case, subjective tags are used as control *handles* to influence, in real time, the quality of generated solos.

Figure 17. The evolution of the search process during the "more long by 15 percent AND as tonal by 10 percent" query.

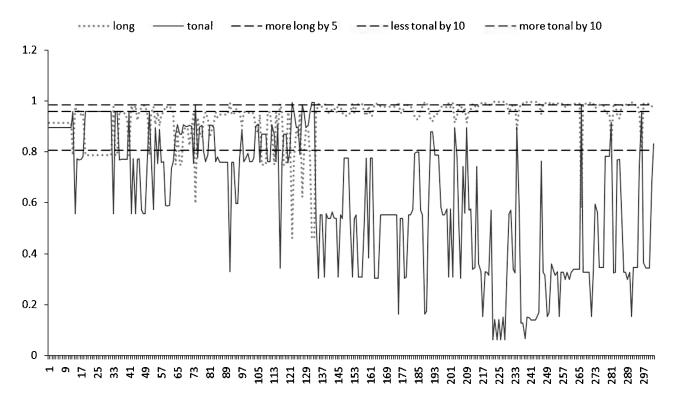


Figure 17

Table 5. The Progressive Increase in *Brownness*, Starting from an Initial Tonal Melody

Melody Versions	Brown
1: tonal	0.0
2: 1 More brown	0.0
3: 2 More brown	6.65×10^{-35}
4: 3 More brown	4.67×10^{-33}
5: 4 More brown	4.14×10^{-32}
6: 5 More brown	1.15×10^{-29}
7: 6 More brown	2.88×10^{-28}
8: 7 More brown	4.71×10^{-22}
9: 8 More brown	3.31×10^{-20}
10: 9 More brown	1.41×10^{-8}
11: 10 More brown	9.95×10^{-1}
12: 11 More brown	1.0

Note that the working example showed here is based on the SVM, but other classifiers could be used. Decision trees, for instance, have been shown recently to exhibit better geometrical properties than SVMs (Alvarez, Bernard, and Deffuant 2007). They could be substituted for SVMs without changing the framework described here.

The algorithm we propose is blind, bearing some similarity with other blind search algorithms like genetic algorithms (GAs), often used in music generation (Biles 1994). GAs could indeed be used to build our variations, instead of specifically designed random generators. However, GAs are more difficult to control than random generators. Most importantly, we believe that our naïve search algorithm can be optimized by exploiting information about the features used by the classifier, and this constitutes a current avenue of research. Such an optimization is not possible by definition in GAs, which operate on chromosomes, which are independent of the feature sets used by the classifiers.

Description-based design attempts to bridge the gap between description and construction, thereby reducing the need for users to learn the technical languages of the objects they have "in

Figure 18. Various steps in making a tonal melody "more brown." Note that at (f), the algorithm finds no other solution to increase brownness than

to remove a note, to later add another note back (h). At the last step (l), the only way to improve (slight brownness) is to remove a note.



mind." This approach is well suited to domains in which the features to describe objects are known and accurate, and users have the capacity to easily express subjective judgments in a consistent way. This applies to most of the musical objects created in the context of computer-assisted composition. For instance, description-based design is currently being applied to other types of musical objects, in particular, chords, chord sequences, and harmonized melodies.

Audio synthesis is also being investigated. For instance, programming FM sounds requires notoriously complex knowledge of FM synthesis. Several approaches have attempted to provide users with more subjective means of programming sound synthesizers (Rolland and Pachet 1996; Sarkar, Vercoe, and Yang 2007). But these approaches are always based on a fixed, pre-programmed representation of supposedly universal subjective judgments. Description-based design allows users to express personal subjective judgments about sound textures and reuse these judgments to explore sound spaces in an intuitive and personal way. In the case of audio loops, our approach can benefit from two sets of technologies: The large corpus of studies in the domain of audio features that yield efficient representations of audio objects, and the emerging technologies of concatenative sound synthesis (Schwartz 2006), which provide us with the variation generators needed for description-based design.

References

Addessi, A.-R., and F. Pachet. 2005. "Experiments with a Musical Machine: Musical Style Replication in 3/5 Year Old Children." *British Journal of Music Education* 22(1):21–46.

Alvarez, I., S. Bernard, and G. Deffuant. 2007. "Keep the Decision Tree and Estimate the Class Probabilities Using Its Decision Boundary." *Proceedings of the 20th IJCAI*. Rochester Hills, Michigan: International Joint Conferences on Artificial Intelligence, pp. 654–659.

Assayag, G., et al. 1999. "Computer Assisted Composition at IRCAM: PatchWork and OpenMusic." Computer Music Journal 23(3):59–72.

Biles, J. 1994. "GenJam: A Genetic Algorithm for Generating Jazz Solos." *Proceedings of the 1994 International Computer Music Conference*. San Francisco,

- California: International Computer Music Association, pp. 131–137.
- Burges, C. J. C. 1998. "A Tutorial on Support Vector Machines for Pattern Recognition." Data Mining and Knowledge Discovery 2:121–167.
- Hamanaka, M., K. Hirata, and S. Tojo. 2008. "Melody Morphing Method Based on GTTM." *Proceedings of ISMIR 2008*. Philadelphia, Pennsylvania: Morgan Kauffman, pp. 107–112.
- Krumhansl, C. 1990. *Cognitive Foundations of Musical Pitch*. New York: Oxford University Press.
- Lerdahl, F., and R. Jackendoff. 1983. A Generative Theory of Tonal Music. Cambridge, Massachusetts: MIT Press.
- Letz, S., Y. Orlarey, and D. Fober. 1998. "The Role of Lambda-Abstraction in Elody." *Proceedings of the 1998 International Computer Music Conference*. San Francisco, California: International Computer Music Association, pp. 377–384.
- Levenshtein, V. I. 1965. "Binary Codes Capable of Correcting Deletions, Insertions, and Reversals." *Cybernetics and Control Theory* 10(8):707–710.
- Mandel, M., G. Poliner, and D. Ellis. 2006. "Support Vector Machine Active Learning for Music Retrieval." *Multimedia Systems* 12(1):3–13.

- Pachet, F. 2004 "Beyond the Cybernetic Jam Fantasy: The Continuator." *IEEE Computer Graphics and Applications* 4(1):31–35.
- Pachet, F. 2008. "The Future of Content Is in Ourselves." *ACM Computers in Entertainment* 6(3). Available at www.acm.org/pubs/cie/.
- Quinlan, J. R. 1993. *Programs for Machine Learning*. Los Altos, California: Morgan Kaufmann.
- Rolland, P.-Y., and F. Pachet. 1996. "A Framework for Representing Knowledge about Synthesizer Programming." *Computer Music Journal* 20(3):47–58.
- Sarkar, M., B. Vercoe, and Y. Yang. 2007. "Words that Describe Timbre: A Study of Auditory Perception Through Language." Paper presented at the Language and Music as Cognitive Systems Conference (LMCS-2007), Cambridge, UK, 11–13 May.
- Schwartz, D. 2006. "Concatenative Synthesis: The Early Years." *Journal of New Music Research* 35(1):3–22.
- Temperley, D. 2007. Music and Probability. Cambridge, Massachusetts: MIT Press.
- Voss, R. F., and J. Clarke. 1978. "1/f Noise in Music: Music From 1/f Noise." *Journal of the Acoustical Society of America* 63(1):258–261.